

Catalog #: Project:

Type:


Date:

Notes:

4"	acrobat	LED	Baffle	Downlight
----	---------	-----	--------	-----------

IC/CP Shallow New Construction Housing

Round or Square / Trimmed or Trimless



Wattage CCT		Delivered Lumens	Efficacy
10W	3000K	1006lm	101lpw
15W	3000K	1531lm	102lpw
20W	3000K	1822lm	91lpw
25W	3000K	2163lm	87lpw
20W	2700-5000K	1500lm	75lpw

Lumens will vary depending on CCT, optic & lens option

Description

- Acrobat Air Tight IC/Chicago Plenum downlight delivers over 2150lm through a 4" aperture with four optical distributions. Delivered lumens are maintained in different ceiling thicknesses.
- No ceiling access required except for certain specified driver configurations.

Field Replaceable LED Light Engine

- 10W, 15W, 20W or 25W LED with 2 SDCM binning ٠
- 2700K, 3000K, 3500K or 4000K at 90 CRI
- · Field replaceable optics available in spot, narrow flood, flood or wide flood
- 50,000 hours at 70% lumen maintenance (L70)

Field Replaceable Dimming Driver

- Power factor > 0.9, 50/60Hz
- Multiple dimming drivers available
- Complies with IEEEC62.41 surge protection

Housing

18 gauge galvanized steel housing and junction box with 1/2" trade size knockouts. Includes universal butterfly brackets to accommodate C-Channel, adjustable bar hangers, and EMT. C-Channel is recommended for T-bar ceilings and must be ordered separately. Adjustable wood joist bar hangers are included. Max. ambient temperature: 104°F (40°C)

Ceiling Thickness

- Accommodates ceiling thickness from 1/2" to 1-1/4" (Extended 2" collar available, must specify)
- Delivered lumens are maintained through entire range

Trim Style

- Die-cast aluminum baffle trim with powder coat finishes, consult factory for custom finishes
- · Trimless mud plate and wood ceiling option available

Accessories

Accommodates (2) accessories, a media holder is required. Accessories are not compatible when used with lensed trim.

Emergency

Remote inverter operates for 90 minutes with remote test switch available, requires above ceiling access.

Listing/Warranty

- · Patent pending
- Five (5) year limited warranty
- UL listed to US and Canadian standards for damp locations
- UL listed to US and Canadian standards for wet ٠ locations when used with lens
- Meets ASTM E283 standards
- Meets CEC Title 24 JA8 High Efficacy LED requirements
- CCEA approved Chicago rated



Housing Order Matrix (Example: A4-SP15S2730-R00-LCB-27)

Туре	Wattage	Driver	CCT / CRI	Optic	Aperture	Trim Style	Rev	Extended Collar	Hanger Bar
A4-SP (IC/CP)	10 (10W) 15 (15W) 20 (20W) 25 (25W)	S ^{1.4} (ERP, Universal Dim, Triac/ELV/0-10V 1% 120-277V) L33 (Lutron Hi-lume® Fade-to-Black 1% 120-277V) EL13 (eldoLED DALI 1% 120-277V) EL23 (eldoLED 0-10V 1% 120-277V) DMX3 (DMX 1% 120-277V) SR11 (Remote ERP, Universal Dim, Triac/ELV/0-10V 1% 120-277V) TW23 (Tunable White 1% 120-277V)	27 (2700K / 90 CRI) 30 (3000K / 90 CRI) 35 (3500K / 90 CRI) 40 (4000K / 90 CRI)	30 (Narrow Flood) 50 (Flood)	-R (Round) -S (Square)	(blank) (Flanged) TL (Trimless) WC (Wood Ceiling)	00	(blank) (Standard 1-1/4") -2 (Up to 2")	(blank) (Standard) - LCB-24 (24" C-Channel) - LCB-48 (48" C-Channel)

Forward and reverse phase dimming at 120V only Only offer at 20W

3. 4

Above ceiling access requires Accessible from below ceiling

Trim Order Matrix (Example: A4-2RWH-WH2730-NL-00)

Trim	Aperture	Pinhole Finish	Flange Finish	Lens Type	Rev
A4-2	R (Round) S (Square)	WH (White) BL (Black) SA (Satin Aluminum) BZ (Bronze)	(blank) (Trimless / Wood Ceiling) -WH (White) -BL (Black) -SA (Satin Aluminum) -BZ (Bronze)	-NL (No Lens - damp location) -FR (Frosted - wet location) -MP (Solite - wet location) -CL (Clear - wet location)	-00

Optics

Accessories (Note: Media holder required)

A4-MHLDR	(Media Holder- required)
A4-HEX	(Hex Louver)
A4-FR	(Frosted Lens)
A4-MP	(Solite Lens)
A4-CL	(Clear Lens)
A4-LS	(Linear Spread Lens)

A4-10-OPTIC	(10° Spot)
A4-30-OPTIC	(30° Narrow Flood)
A4-50-OPTIC	(50° Flood)
A4-80-OPTIC	(80° Wide Flood)

Emergency

EM-1000 (25W LED Remote Inverter)
EM-1002 (10W LED Remote Emergency Driver)
EM-1003 (35W LED Remote Inverter)
EM-1004 (50W LED Remote Inverter)

Spec-00210 Revised 10/24/2022



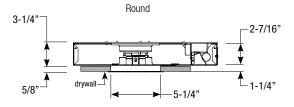
JA8 IJIE COMPLIÃNT

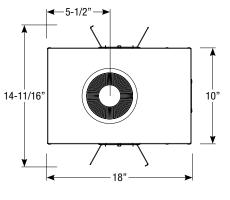
4" acrobat LED Baffle Downlight

IC/CP Shallow New Construction Housing


Round or Square / T	rimmed or Trimless
---------------------	--------------------

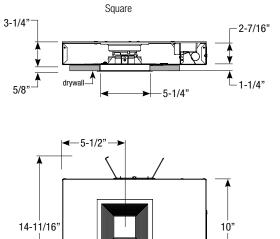
Housing Dimensions

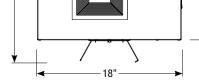




Ceiling Cut-out: 5-3/8" Ø

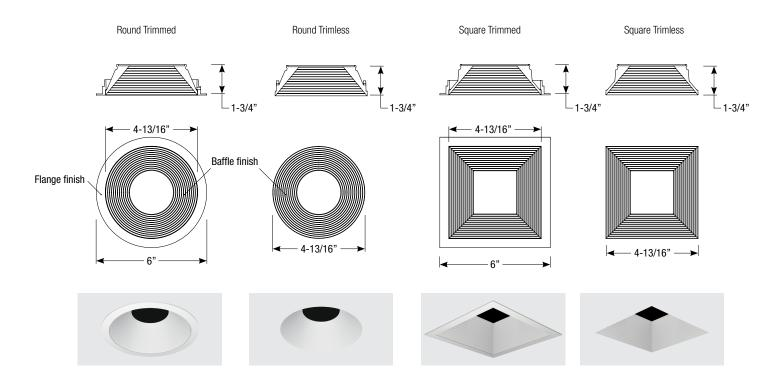






Ceiling Cut-out: 5-3/8" x 5-3/8"

Trim Dimensions



Spec-00210 Revised 10/24/2022

